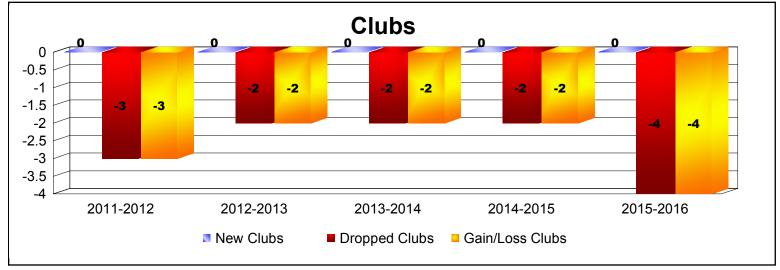
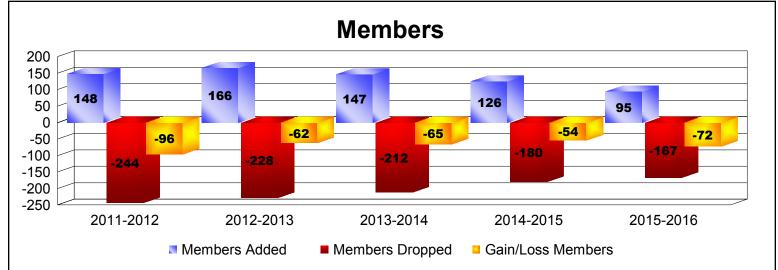
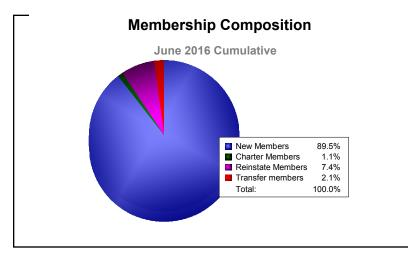
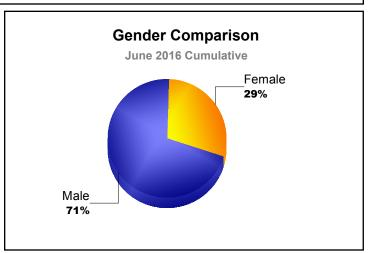
District 26 M6 As of June 2016 Cumulative

Year	New Clubs	Dropped Clubs	Gain/ Loss Clubs	New Members	Charter Members	Reinstate Members	Transfer Members	Total Member Added	Total Members Dropped	Gain/ Loss Members
2011-2012	0	-3	-3	122	1	13	12	148	-244	-96
2012-2013	0	-2	-2	136	0	18	12	166	-228	-62
2013-2014	0	-2	-2	123	1	16	7	147	-212	-65
2014-2015	0	-2	-2	115	0	4	7	126	-180	-54
2015-2016	0	-4	-4	85	1	7	2	95	-167	-72
Average	0	-3	-3	116	1	12	8	136	-206	-70









MBR0065 Page 1 of 1 9/15/2016 10:44:32AM